

6-port sector antenna, 2x 698–896,and 4x 1695–2200 55° HPBW, 2x RETs.

- Utilizes Pattern Shaping Technology to reduce cell overlap and maximize SINR (Signal to Interference and Noise Ratio)
- Superior SPR (Sector Power Ratio) for best-in-class data throughput rates
- Excellent pattern overlay across all bands
- Low band and mid band performance mirrors performance of the equivalent ten port antenna
- Internal SBTs on low and mid band allow remote RET control from the radio over the RF jumper cable
- One LB RET and one MB RET. Both mid band arrays are controlled by one RET to ensure same tilt level for best 4x4 MIMO performance
- Use optional BSAMNT-SBS-2-2 for side-by-side mounting of two hex and/or ten port 55° antennas

General Specifications

Antenna Type Sector

Band Multiband

Color Light Gray (RAL 7035)

Grounding TypeRF connector inner conductor and body grounded to reflector and mounting

bracket

Performance Note Outdoor usage

Radome Material Fiberglass, UV resistant

Radiator Material Aluminum | Low loss circuit board

Reflector Material Aluminum **RF Connector Interface** 4.3-10 Female

RF Connector LocationBottom

RF Connector Quantity, mid band 4
RF Connector Quantity, low band 2
RF Connector Quantity, total 6

Remote Electrical Tilt (RET) Information

RET Hardware CommRET v2

RET Interface 4x 8 pin connector as per IEC 60130-9 Daisy chain in: Male / Daisy chain out:

Female Pin3: RS485A(AISG_B), Pin5: RS485B(AISG_A), Pin6: DC 10~30V, Pin7:

DC_Return



RET Interface, quantity 2 female | 2 male

Input Voltage 10-30 Vdc

Internal Bias Tee Port 1 | Port 3

Internal RET Low band (1) | Mid band (1)

Power Consumption, active state, maximum 10 W Power Consumption, idle state, maximum 2 W

Protocol 3GPP/AISG 2.0 (Single RET)

Dimensions

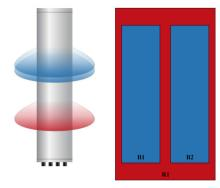
 Width
 395 mm | 15.551 in

 Depth
 228 mm | 8.976 in

 Length
 2438 mm | 95.984 in

 Net Weight, antenna only
 31.6 kg | 69.666 lb

Array Layout




Array ID	Frequency (MHz)	RF Connector	RET (SRET)	AISG No.	SBT RF PORT	SBT No.	RET UID	
R1	698-896	1 - 2	1	AISG1	1	1	CPxxxxxxxxxxxxxxxR1	
B1	1695-2200	3 - 4	_	AISG2	3	2	60 04	
B2	1695-2200	5 - 6	2				CPxxxxxxxxxxxxxxB1	


(Sizes of colored boxes are not true depictions of array sizes)

Port Configuration





Logo Image



Electrical Specifications

Impedance 50 ohm

Operating Frequency Band 1695 – 2200 MHz | 698 – 896 MHz

Polarization ±45°

Total Input Power, maximum 900 W @ 50 °C

Electrical Specifications



	R1	R1	B1,B2	B1,B2	B1,B2
Frequency Band, MHz	698-806	806-896	1695-1880	1850-1990	1920-2200
RF Port	1,2	1,2	3,4,5,6	3,4,5,6	3,4,5,6
Gain, dBi	16.7	16.6	17.8	18	18.5
Beamwidth, Horizontal, degrees	56	52	55	57	56
Beamwidth, Vertical, degrees	8.7	7.8	5.5	5.1	4.8
Beam Tilt, degrees	0-11	0-11	0-7	0-7	0-7
USLS (First Lobe), dB	15	16	19	18	17
Front-to-Back Ratio at 180°, dB	32	31	39	37	37
Isolation, Cross Polarization, dB	25	25	25	25	25
Isolation, Inter-band, dB	25	25	25	25	25
VSWR Return loss, dB	1.5 14.0	1.5 14.0	1.5 14.0	1.5 14.0	1.5 14.0
PIM, 3rd Order, 2 x 20 W, dBc	-153	-153	-153	-153	-153
Input Power per Port at 50°C, maximum, watts	250	250	200	200	200

Mechanical Specifications

 Effective Projective Area (EPA), frontal
 0.36 m² | 3.875 ft²

 Effective Projective Area (EPA), lateral
 0.32 m² | 3.444 ft²

 Wind Loading @ Velocity, frontal
 382.0 N @ 150 km/h (85.9 lbf @ 150 km/h)

 Wind Loading @ Velocity, lateral
 346.0 N @ 150 km/h (77.8 lbf @ 150 km/h)

 Wind Loading @ Velocity, maximum
 768.0 N @ 150 km/h (172.7 lbf @ 150 km/h)

 Wind Loading @ Velocity, rear
 437.0 N @ 150 km/h (98.2 lbf @ 150 km/h)

 Wind Speed, maximum
 241 km/h (150 mph)

Packaging and Weights

 Width, packed
 505 mm | 19.882 in

 Depth, packed
 386 mm | 15.197 in

 Length, packed
 2570 mm | 101.181 in

 Weight, gross
 47.4 kg | 104.499 lb

Regulatory Compliance/Certifications

Agency Classification



CHINA-ROHS Above maximum concentration value

ROHS Compliant/Exempted

UK-ROHS Compliant



Included Products

BSAMNT-3 – Wide Profile Antenna Downtilt Mounting Kit for 2.4 - 4.5 in (60 - 115 mm) OD round members. Kit contains one scissor top bracket set and one bottom bracket set.

* Footnotes

Performance Note Severe environmental conditions may degrade optimum performance

