

# Quad AWS-PCS IMF for Broadcast Auxiliary Service(BAS) co-location, 4.3-10 connectors

- Provides interference mitigation in the Broadcast Auxiliary Service band of 2097.5-2109.5 MHz
- Supports dual band PCS/AWS radios with diplexed ports or diplexed single band radios
- Supports AWS1-4 and PCS bands (1695–1780, 1850–2000 & 2110–2200 MHz)
- Easy to install in existing AWS systems and prevent adjacent channel interference for BAS licensees
- New 4.3-10 connectors for improved PIM performance and size reduction
- Compact form factor with reduced size and weight
- Available in twin (IMFT-AWSBAS-43) and quad (IMFQ-AWSBAS-43) configurations

#### **Product Classification**

Product Type Interference mitigation filter

#### General Specifications

**Color** Gray

Modularity 4-Quad

Mounting Pipe HardwareBand clamps (2)RF Connector Interface4.3-10 Female

RF Connector Interface Body Style Long neck

#### **Dimensions**

 Height
 298 mm | 11.732 in

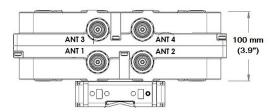
 Width
 204 mm | 8.031 in

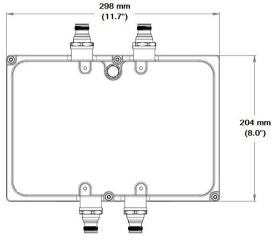
 Depth
 100 mm | 3.937 in

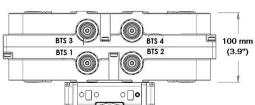
 Ground Screw Diameter
 5 mm | 0.197 in



#### Outline Drawing







#### Electrical Specifications, dc Power/Alarm

dc/AISG Pass-through Path ANT port to BTS port

**Lightning Surge Current** 10 kA

**Lightning Surge Current Waveform** 8/20 waveform

#### **Electrical Specifications**

Sub-module 1 | 2 | 3 | 4 1 | 2 | 3 | 4 1 | 2 | 3 | 4

**Branch** 1 1 1

**License Band**AWS 1700, Band Pass
PCS 1900, Band Pass
AWS 1700, Band Pass
AWS 1700, Band Pass

ANDREW®
an Amphenol company

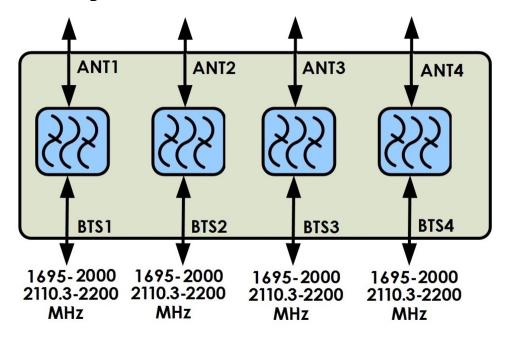
### Electrical Specifications, Band Pass

Frequency Range, MHz	1695-1780 1850-2000	2110.3-2110.5	2110.5-2200
Insertion Loss, maximum, dB	0.2	1.8	1.3
Insertion Loss, typical, dB	0.1	1.3	0.2
Total Group Delay, maximum, ns	10	480	320
Return Loss, typical, dB	18	18	18
Input Power, RMS, maximum, W	100	100	100
Input Power, PEP, maximum, W	1000	1000	1000
Higher Order PIM, minimum, dBc	-161	-161	-161
Higher Order PIM Test Method	2 x 20 W CW tones	2 x 20 W CW tones	2 x 20 W CW tones

#### Electrical Specifications, Band Reject

Frequency Range, MHz	2097.5-2109.5	2097.5-2109.5
Attenuation, minimum, dB	30	30

#### Block Diagram



### **Environmental Specifications**

**Operating Temperature**  $-40 \,^{\circ}\text{C} \text{ to } +65 \,^{\circ}\text{C} \, (-40 \,^{\circ}\text{F to } +149 \,^{\circ}\text{F})$ 

**Relative Humidity** Up to 100%

ANDREW® an Amphenol company

Ingress Protection Test Method IEC 60529:2001, IP67

Packaging and Weights

**Included** Mounting hardware

Mounting Hardware Weight 1 kg | 2.205 lb

Weight, without mounting hardware 8.2 kg | 18.078 lb

#### Regulatory Compliance/Certifications

Agency Classification

CHINA-ROHS Below maximum concentration value

REACH-SVHC Compliant as per SVHC revision on www.andrew.com/ProductCompliance

ROHS Compliant UK-ROHS Compliant

